
#### **Housing and Neighborhood Development**

Housing Update 9/11/2023





#### Rental Assistance Achievements





2.25 Average Months

\$3,146 Average





1,405 Assisted \$4.4 Million



## Regional Breakdown

City of Reno



1,187 Households



2,708 Residents



\$3,764,530 Expended City of Sparks



180 Households



438 Residents



\$553,774 Expended Washoe County



38 Households



116 Residents

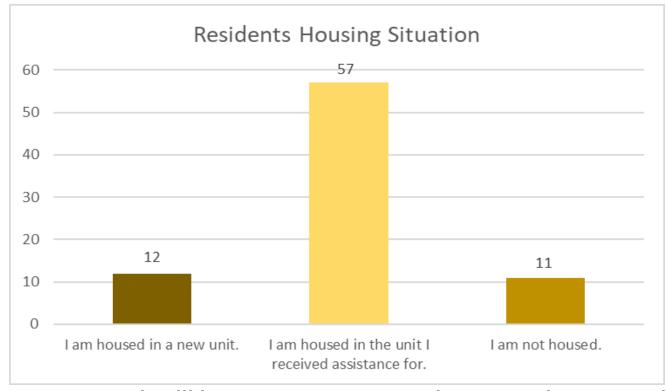


\$98,122 Expended



## Data from Surveys – 80 responses



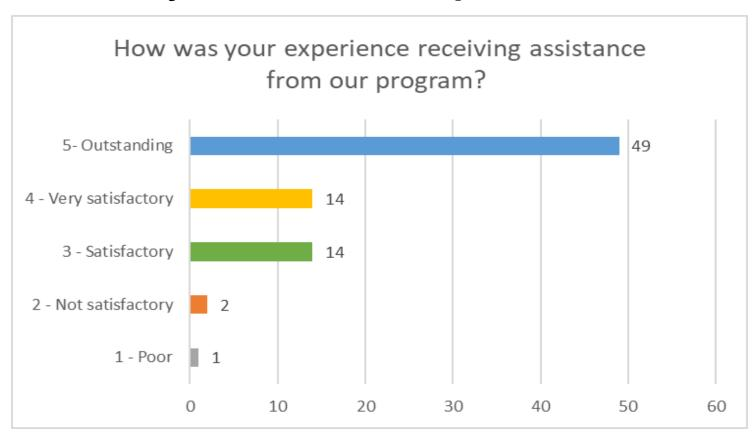


"Thanks to this assistance program I still have my apartment I got employment shortly after the assistance and have been paying my rent on time ever since hopefully I can continue to live in this apartment for a lot longer so far I think I have been in this apartment for 9 years thanks for the assistance".



## Data from Surveys – 80 responses





"Amazing how quickly my case was processed and successfully houses. Outstanding work!"



## Impact Statements



"Great program helping families."

"Words cannot describe how much help this program helped me. It really allowed me to get back on track during a difficult time. I will forever be grateful and hope this program can help other families and individuals in my situation. I hope to pay it forward one day."

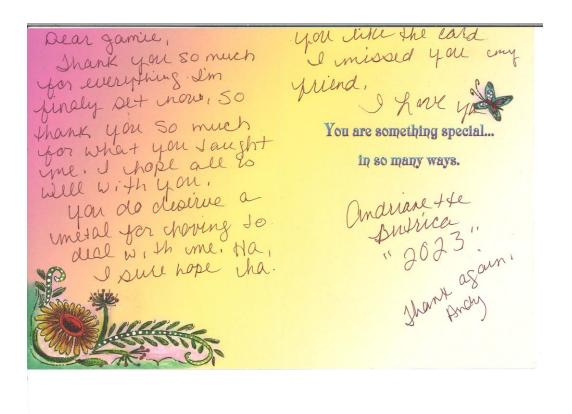
"I'm so grateful for your help, and very happy you're there for people.. Thank you."

"Thank you for helping my daughter and I. You provided 2 months of rental assistance and it greatly helped us."



## Impact Statements

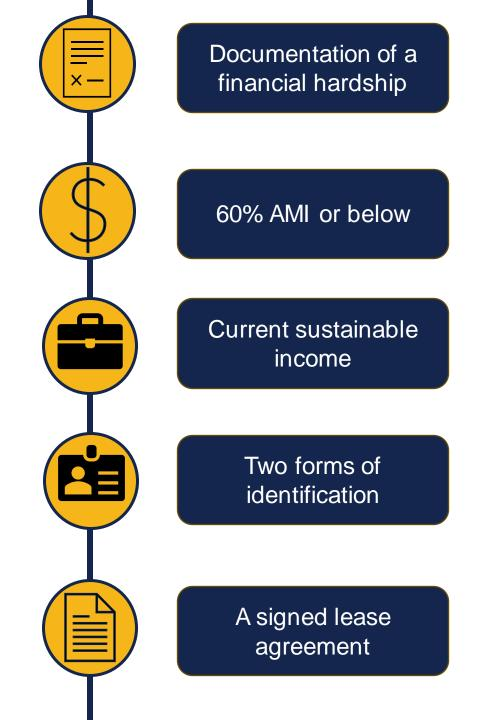






## Current Eligibility Requirements







# HOME Program



\$5,362,109 Home Funds Awarded Six Affordable Projects Approved


565 Affordable Units



#### Our Toolbox



\$3,605,950 in sewer reduction fees





Awarded parking spot reduction fees and density bonuses to affordable housing projects



## Thank you!



