

### **REGIONAL MEDICAL EXAMINER'S OFFICE**

2019 Annual Report

# Washoe County Regional Medical Examiner's Office



Laura D. Knight, M.D. – Chief Medical Examiner & Coroner 990 East Ninth Street Reno, Nevada 89512

Phone: (775) 785-6114 Fax: (775) 785-6163 https://www.washoecounty.gov/coroner

### Contents

Chief's Report	4
History and Current Status	4
Future Goals	5
Final Words	5
Introduction	6
Organizational Chart	6
Mission Statement	6
Statutory Authority	7
Description	7
Community and Academic Involvement	8
Awards and Honors	8
Jurisdiction and Service Area	9
Examination Types and Descriptions	10
Manner of Death Types and Descriptions	10
General Statistics	11
Total Cases by Type	11
State of Residence for All Reported Cases	11
Total Examination Cases <sup>*</sup> by Manner of Death	12
Total Examination Cases <sup>*</sup> by Sex	12
Total Examination Cases <sup>*</sup> by Race	12
Total ME Jurisdictional Cases <sup>*</sup> by Age	13
Total Examination Cases <sup>*</sup> by Age	13
Total Reported Deaths by Day of the Week	14
Total Reported Deaths by Time of Death	14
Total Reported Deaths by Month	15
Scene Responses by Month	15
Specific Causes & Types of Death	16
Major Causes of Death, for Each Manner of Death	16
Washoe County Transportation Deaths	19
Washoe County Drug Intoxication Deaths	20
Statistics on Vulnerable Populations and Other Special Categories	23
Washoe County Homeless Person Deaths	23
Law Enforcement-Involved Deaths in Washoe County	25
Washoe County Pediatric Deaths	26

Washoe County Senior Deaths	27
Other Statistics of Interest <sup>+</sup>	28

# **Chief's Report**

### **History and Current Status**

The history of the Medical Examiner's Office can be summed up in the pre-2007 and post-2007 eras. Prior to 2007, the office was the Washoe County Coroner Office (WCCO) and was managed by a layperson coroner. Pathologists were retained on a contract basis to perform autopsies, and frequently also actively practiced hospital pathology at the same time. Effective July 1, 2007, the Board of County Commissioners approved county code changes that established a Medical Examiner system in Washoe County, and the office became known as the Washoe County Medical Examiner-Coroner Office. A forensic pathologist was the Chief Medical Examiner and Coroner, and employed a second forensic pathologists from across the country were added over time to handle the increasing regional caseload. A Deputy Chief Medical Examiner position was added in 2015 due to both caseload and the need for succession planning. Dr. Ellen Clark was the first Chief Medical Examiner of the office and retired at the end of 2016 after many years of dedicated service.

The office relocated in January 2017 to the current site, 990 East 9<sup>th</sup> Street, to a modern, state-of-the-art facility, newly constructed in 2016. The office rebranded at this time the Washoe County Regional Medical Examiner's Office (WCRMEO). Dr. Laura Knight, previously Deputy Chief Medical Examiner from 2015-2016, became Chief Medical Examiner and Coroner in January 2017 and remains in that position. The office is now staffed with four full-time Medical Examiners, including the Chief.

Total deaths reported to WCRMEO in 2019 reached an all-time high of 5,080. This includes Washoe County deaths and all outside referral counties. Total deaths reported has increased steadily over the years; the 2019 total represents a 2% increase over 2018, and a 33% increase over 2015. WCRMEO pathologists also performed more autopsies than any prior year, 853 (full autopsies and head-only autopsies). This number has steadily risen over the years and represents an increase of 44% since 2015.

The board-certified forensic pathologists (Medical Examiners) in the office perform autopsies and other medical examinations. The annual autopsy caseload must be divided in such a way that no individual pathologist is over-burdened, the Chief has sufficient time for administrative duties, and the office can meet per-pathologist caseload requirements for national accreditation. If caseload continues to climb in our growing region, additional pathologists (part-time contractual or full-time) will need to be added to the office's budget.

# **Future Goals**

Future goals and priorities of the office include national accreditation by the National Association of Medical Examiners; continuing partnerships with organ and tissue donation organizations; mass fatality preparedness; and increased academic partnership with the University, including a possible fellowship training program to produce future forensic pathologists. We will continue to be the regional referral center for high quality autopsies, providing services on a contract basis to 18 additional counties in Nevada and Northern California, and the regional center for excellence in medicolegal death investigation. We will continue to conduct high quality mass fatality training exercises, and training conferences on medicolegal death investigation for surrounding county coroners and law enforcement. We will enhance the education of medical students, through cooperation with the University of Nevada-Reno School of Medicine, with a secondary goal of recruiting more future forensic pathologists to the field, in which there is a dire workforce shortage. Finally, and most importantly, we will strive to continue to serve the citizens of Washoe County with diligence, respect, and compassion, at a time when many of them are having the worst day of their lives, having lost a loved one.

### **Final Words**

This report represents the fourth annual statistical and informational report of the Washoe County Regional Medical Examiner's Office. It is my sincere hope that other community agencies, community leaders, law enforcement, regional county coroners, and citizens may find it interesting and useful. Additionally, I hope this data may be of use in prevention efforts, as many of the deaths that come to the attention of the Medical Examiner/Coroner are ultimately preventable.

Yours in service,

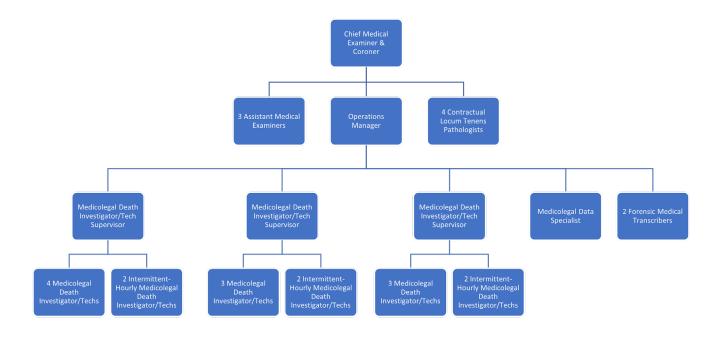
ngtibre

Dr. Laura D. Knight, MD Chief Medical Examiner & Coroner, Washoe County Regional Medical Examiner's Office

Associate Professor, University of Nevada-Reno School of Medicine, Departments of Pathology and Pediatrics

# Introduction

# **Organizational Chart**



### **Mission Statement**

The mission of the Washoe County Regional Medical Examiner's Office (WCRMEO) is to investigate unexpected and unexplained deaths in order to identify and report on the cause and manner of death. We apply scientific investigative techniques and medical procedures, using integrity and compassion, to serve families and public agencies impacted by sudden unexpected death.

# **Statutory Authority**

The WCRMEO is primarily governed by Chapter 259, 440, and 451 of the Nevada Revised Statutes (NRS) and Chapter 35 of the Washoe County Code (WCC). NRS 259 requires that each county have a coroner and WCC 35 creates the Medical Examiner system to fulfill coroner duties.

# Description

The Medical Examiner investigates sudden or unexpected deaths, traumatic deaths, and suspicious deaths. Certain categories of sudden death, by law, must be reported to and investigated by this office. All suspicious and many apparent natural death scenes in Washoe County are attended and evaluated by trained Medicolegal Death Investigators employed by the Medical Examiner's Office. Many reported deaths are ultimately determined to be due to natural causes, but a significant number of reported cases are found to be due to accidents, homicidal trauma, and suicides. Of the deaths reported to and falling within the office's jurisdiction in 2018, 68% required autopsy or other medical examination and an additional 32% required detailed review of medical history and circumstances of death. Board-certified forensic pathologists (medical doctors specializing in forensic pathology) conduct these autopsy and medical examinations.

Responsibilities of the office include:

- $\circ\,$  Determining the cause and manner of death for jurisdictional cases
- Electronic certification of death certificates in all cases of unnatural death and in many cases of natural death
- o Conducting investigations of death scenes
- Identifying, collecting and processing evidence in order to ensure scientific integrity and usefulness
- Recognizing unsuspected homicidal violence
- Recognizing and reporting communicable and dangerous diseases, poisonings, and consumer product safety concerns
- Positively identifying the dead
- Notifying the decedent's next of kin and providing proper assistance to grieving families
- o Ensuring integrity of the personal property of decedents
- Providing expert legal testimony in criminal and civil matters
- o Preparing for and responding to mass disasters
- Assisting in providing for burial of indigent citizens in accordance with law

## **Community and Academic Involvement**

The WCRMEO is very active throughout the community. In 2019, WCRMEO staff made many presentations to the community including the Nevada Law Enforcement Academy, Nevada Department of Public Safety, the Nevada Department of Transportation, the Washoe County Career Fair, the Peer Support Group, and lectures to medical students at the University of Nevada, Reno (UNR). The office also holds a two day conference on death scene investigation for law enforcement agencies in the region. Each pathologist in the office has a letter of appointment to teach at the University of Nevada, Reno at the rank of Assistant or Associate Professor. In addition, the office hosted educational rotations for dozens of UNR medical students, as well as law enforcement officers, and many others.

Dr. Laura Knight was a co-author and co-presenter on two scientific abstracts presented at a national conference. These abstracts represent collaborations with other forensic pathologists and Medical Examiner offices from across the United States, including important collaborative work with the American Academy of Pediatrics and National Association of Medical Examiners (NAME) regarding sudden deaths in infant and children. Dr. Knight was first author on one chapter, and a co-author on 2 other chapters, in the textbook resulting from the national collaboration, Unexplained Pediatric Deaths: Investigation, Certification, and Family Needs. Additionally, Dr. Knight co-authored a peer-reviewed scientific article regarding forensic decapitations in the American Journal of Forensic Medicine & Pathology with Dr. Marin Pilloud (board-certified forensic anthropologist) and others from the UNR Anthropology Department as part of a strong and ongoing research collaboration. Dr. Knight was also an invited panel member at the NAME annual scientific meeting titled "Learn to Lead in Forensic Pathology from Chief Medical Examiners" and at the Nevada Opioid Response Summit regarding investigation of drug-related deaths, and an invited speaker at the University of Alabama Medical Center regarding organ and tissue donation.

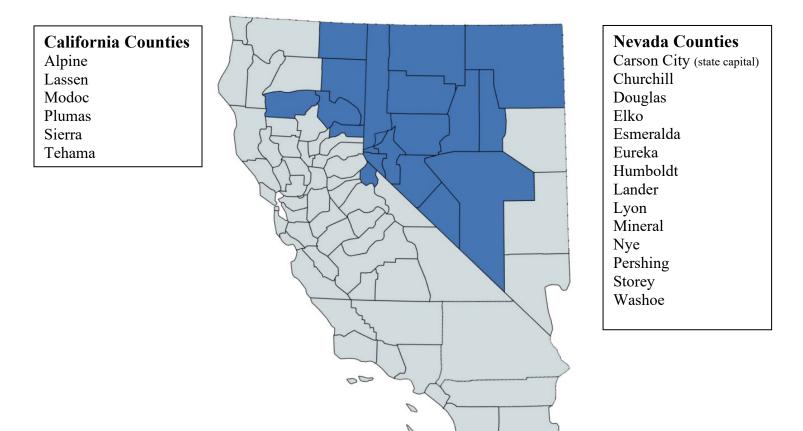
### **Awards and Honors**

In 2019, the Washoe County Regional Medical Examiner's Office won the following awards.

- Hope Strength Life Award from Nevada Donor Network (NDN)
- The Platinum Level Partner Award from NDN and HRSA (US Health Resources and Services Administration) for the office's efforts to promote organ and tissue donation
- Washoe Impact Awards Manager's Choice Award for Tissue Donation Program
- President's Award from the National Association of Medical Examiners (NAME) to Dr. Laura D. Knight for "special and ongoing service."

### **Jurisdiction and Service Area**

The WCRMEO's primary jurisdiction is Washoe County. However, the office provides services to 13 additional Nevada counties (including the state capital) and 6 California counties through interlocal agreements.



WCRMEO service area highlighted in blue

### **Examination Types and Descriptions**

A full postmortem examination encompassing detailed examination of the exterior and interior of the body, including dissection of internal Autopsy organs and structures, to determine cause of death. Specimens for additional studies, such as toxicology testing, are obtained during the autopsy. An autopsy examination limited to the external examination of the entire body and internal examination of only the head. Used in select Limited Autopsy-**Head Only** trauma or suspected trauma cases only. Toxicology specimens can be obtained during a limited autopsy. An examination of the exterior of the body that documents identifying features, stigmata of disease, and findings of injury, without **External Examination** accompanying internal dissection. Toxicology specimens such as blood can be obtained during an external examination. Death investigated by the WCRMEO in which no physical examination is performed because the decedent has well-documented medical condition(s) and no primary care physician, or trauma with Consultation prolonged hospitalization, determined to be the cause of death. A Medical Examiner reviews medical records and circumstances of death and completes the death certificate. Natural death from known natural disease that is reported to the **Jurisdiction Terminated** WCRMEO but does not fall within its jurisdiction

### **Manner of Death Types and Descriptions**

Natural	Death caused by a natural disease or medical condition
Suicide	Death caused by a purposeful self-action with the intent of ending one's own life
Homicide	Death at the hands of another
Accident	Death caused by an unintentional action or external factor
Undetermined	Death in which the cause of death may or may not be known, but the circumstances in which the death came about are unknown or cannot be determined

# **General Statistics**

	2015	2016	2017	2018	2019	<b>'18-'19 Percent Change</b>
Autopsies	565	657	740	784	805	3%
Consultations	655	641	534	527	463	-12%
<b>External Exams</b>	316	279	265	269	314	17%
Head-Only Autopsy	27	54	42	48	48	0%
Jurisdiction Terminated	2255	2622	3103	3368	3450	2%
Total Cases Reported	3819	4253	4684	4996	5080	2%

# **Total Cases by Type**

# **State of Residence for All Reported Cases**

Alabama	0	Louisiana	1	Ohio	1
Alaska	0	Maine	0	Oklahoma	0
Arizona	5	Maryland	0	Oregon	7
Arkansas	1	Massachusetts	1	Pennsylvania	1
California	375	Michigan	1	Rhode Island	0
Colorado	1	Minnesota	1	South Carolina	0
Connecticut	0	Mississippi	1	South Dakota	0
Delaware	1	Missouri	1	Tennessee	3
Florida	3	Montana	0	Texas	1
Georgia	1	Nebraska	0	Utah	2
Hawaii	3	Nevada	4568	Vermont	0
Idaho	10	New Hampshire	0	Virginia	0
Illinois	5	New Jersey	0	Washington	7
Indiana	1	New Mexico	1	West Virginia	0
Iowa	1	New York	1	Wisconsin	0
Kansas	2	North Carolina	0	Wyoming	0
Kentucky	0	North Dakota	0	Unknown/Other	73

# **Total Examination Cases<sup>\*</sup> by Manner of Death**

	2015**	2016	2017	2018	2019	<b>'18-'19 Percent Change</b>
Natural	288	326	431	483	511	6%
Accident	237	263	358	352	369	5%
Suicide	137	170	165	165	191	16%
Homicide	34	38	46	42	42	0%
Undetermined	41	27	43	58	52	-10%

\*Total Examination Cases comprises all autopsies, limited (head-only) autopsies, and external examinations completed by the WCRMEO.

\*\*Manner of death for cases occurring outside Washoe County limits is not certified by the WCRMEO but rather the local county coroner. The majority of outside county cases are reported back to the WCRMEO by the jurisdiction agency with manner of death after the death is certified. Prior to mid-2015, cases occurring outside Washoe County limits returned no manner of death reporting.

# **Total Examination Cases<sup>\*</sup> by Sex**

	2019	Percentage
Male	842	72%
Female	323	28%
Unknown	2	<1%

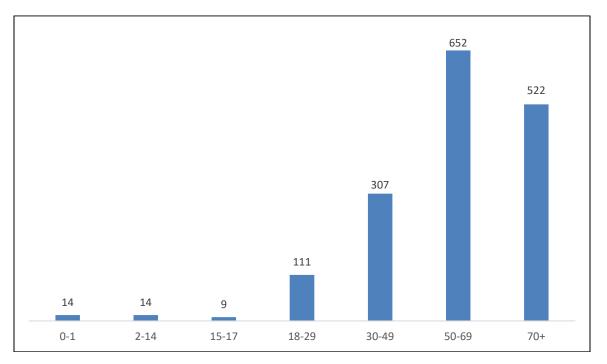
\*Total Examination Cases comprises all autopsies, limited (head-only) autopsies, and external examinations completed by the WCRMEO.

# **Total Examination Cases<sup>\*</sup> by Race**

	2019	Percentage
White	993	85%
Hispanic/Lantix/South American	70	6%
Black/African American	49	4%
Asian/Pacific Islander	31	3%
American Indian/Native American	24	2%
Other/Unknown	8	1%

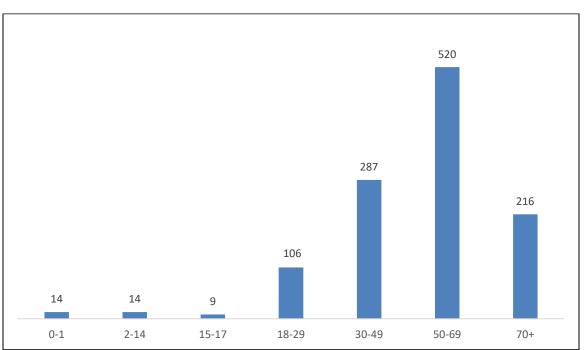
\*Total Examination Cases comprises all autopsies, limited (head-only) autopsies, and external examinations completed by the WCRMEO. Race information is reported by next of kin. Multiple races may be reported for a single decedent.

# **Total ME Jurisdictional Cases<sup>\*</sup> by Age**

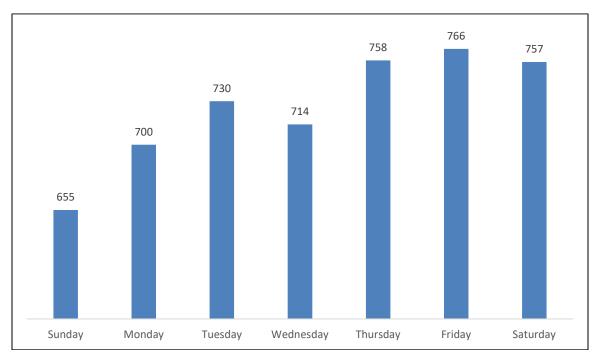


\*Total Medical Examiner Jurisdictional Cases comprises all autopsies, limited (head-only) autopsies, External examinations, and consultations completed by the WCRMEO.

# **Total Examination Cases<sup>\*</sup> by Age**

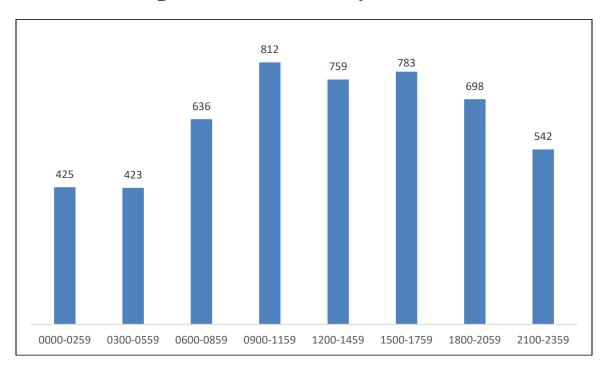


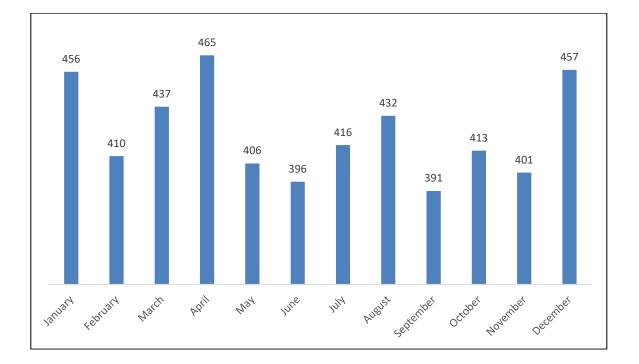
\*Total Examination Cases comprises all autopsies, limited (head-only) autopsies, and external examinations completed by the WCRMEO.



# **Total Reported Deaths by Day of the Week**

# **Total Reported Deaths by Time of Death**

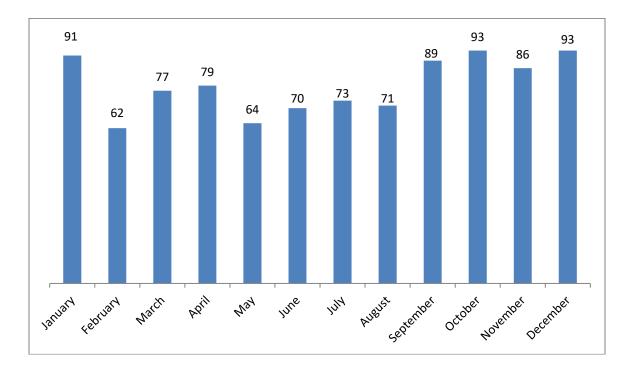




# **Total Reported Deaths by Month**

# **Scene Responses by Month**

948 total scene responses in 2019 803 responses in 2018



# **Specific Causes & Types of Death** Major Causes of Death, for Each Manner of Death

For All\* Autopsy/External Examination and Consultation Cases Performed at WCRMEO

#### NATURAL

Cause of Death	Number	Percent
Cardiac (Atherosclerotic and/or Hypertensive Cardiovascular Disease, Congestive Heart Failure, Coronary Artery Disease, Cardiomyopathy, Myocardial Infarction)	434	58%
Pulmonary Related Complications	81	11%
Complications of Chronic Alcoholism	67	9%
Complications of Diabetes and/or Ketoacidosis	25	3%
Abdominal and Gastrointestinal Related	24	3%
Cancer	21	3%
Others	99	13%
Total	751	100%

#### ACCIDENT

Cause of Death	Number	Percent
Complications of blunt force injuries, fractures, & falls	258	44%
Drug intoxication	219	37%
Asphyxia, various types	15	3%
Drowning	15	3%
Hypothermia	7	1%
Others	71	12%
Total	585	100%

#### SUICIDE

Cause of Death	Number	Percent
Gunshot wound	100	52%
Hanging	59	31%
Drug Intoxication	28	15%
Sharp Force Injuries	2	1%
Blunt Force Injuries (Intentional)	1	1%
Drowning	1	1%

Carbon Monoxide	1	1%
Total	192	100%

#### HOMICIDE

Cause of Death	Number	Percent
Gunshot Wound(s)	30	70%
Sharp Force Injuries	6	14%
Blunt Force Injuries	6	14%
Thermal Injuries	1	2%
Total	43	100%

#### UNDETERMINED

Cause of Death	Number	Percent
Undetermined Cause	25	44%
Drug Intoxication	17	30%
Traumatic Injuries (Unexplained)	9	16%
Thermal Injuries and/or Smoke Inhalation	1	2%
Sudden Unexplained Death in Childhood	1	2%
Others	4	7%
Total	57	100%

\*Includes Washoe County and outside counties covered by interlocal agreement

### WASHOE COUNTY HOMICIDES BY AREA\*

Injury Location	Number
Reno	18
Sparks	4
Sun Valley	4

\* Cases included are only those where injury and death occurred in Washoe County

#### **HOMICIDES BY COUNTY**

Cases for counties other than Washoe are only included if the case was referred to WCRMEO by that county's coroner

County of Death	Total
Carson City	2
Douglas	2
Elko	2
Lassen	3
Lyon	1
Nye	1
Pershing	1
Plumas	1
Washoe	30*

\*Includes those who were injured in another county but died in a Washoe County hospital

# Washoe County Transportation Deaths

There were 63 transportation-related deaths in Washoe County in 2019, down from 77 in 2018, 76 in 2017, and 88 in 2016.

#### **Transportation Deaths, By Sex**

Gender	2016	2017	2018	2019	Percentage of
					Change '18 to '19
Male	66	54	58	41	-29%
Female	22	22	19	22	16%

#### Transportation Deaths, By Age

Age	2016	2017	2018	2019	Percentage of Change '18 to '19
0-17	3	7	2	2	0%
18-29	20	12	17	13	-24%
30-49	23	14	13	10	-23%
50-69	32	22	21	22	5%
70+	10	21	24	16	-33%

#### **Transportation Deaths, By Role**

Role	2016	2017	2018	2019	Percentage of
					Change '18 to '19
Driver/Operator	49	47	44	35	-20%
Pedestrian	23	15	18	16	-11%
Passenger	12	10	14	10	-29%
Cyclist	1	4	1	2	100%

## **Washoe County Drug Intoxication Deaths**

2019 saw drug intoxication deaths increase significantly, up 20% over 2018. The bulk of 2019 illicit drugrelated deaths remained due to methamphetamine; fentanyl-related deaths rose sharply, and a dozen Kratom (mitragynine) associated deaths were seen.

Note: In this reporting, illicit, prescription, and over-the-counter drug death data was stratified in more detail beginning in 2017.

	2012	2013	2014	2015	2016	2017	2018	2019
Total Drug Deaths (Washoe County)	125	145	109	133	110	173	169	203
Major Categories <sup>*</sup>								
Illicit Drugs Only	36	54	41	53	38	78	73	86
Illicit Drugs and Ethanol Combined						1	5	14
Illicit Drugs & Over-the-Counter Drugs Combined						2	1	8
Prescription Drugs Only						34	31	27
Prescription Drugs and Ethanol Combined						11	10	8
Prescription Drugs Only, or Prescription & Over-the-Counter Drugs Combined	77	64	64	65	43	N/A	N/A	N/A
Prescription & Over-the-Counter Drugs Combined						8	4	8
Over-the-Counter Drugs Only, or Over-the- Counter Drugs and Ethanol Combined						6	3	5
Illicit and Prescription Drugs Combined	8	17	2	11	19	22	22	18
Prescription Drugs, Illicit Drugs, & Ethanol Combined						2	4	4
Prescription Drugs, Over-the-Counter Drugs, & Ethanol Combined						1	0	3
Huffing volatiles/intoxicants, with or without other drugs						1	1	11
Illicit Drugs, Prescription Drugs, Over-the- Counter Drugs, & Ethanol Combined								0
Illicit Drugs, Prescription Drugs, and Over- the-Counter Drugs Combined								3
Unable to Determine Specific Drugs Involved						2	0	2
Long Term Effects of Chronic Drug Abuse Without Acute Intoxication						5	16	15
Illicit-involved Deaths, By Drug*								
Methamphetamine (Without Heroin)	25	50	26	43	46	69	82	90
Heroin (Without Methamphetamine)	11	9	12	13	16	13	10	17
Methamphetamine and Heroin	3	4	3	8	9	16	13	15
Fentanyl (Alone)							2	3
Fentanyl (Alone or With Others)								25
Fentanyl and Methamphetamine							1	8

Fentanyl and Heroin							0	1
Cocaine (Alone or With Others)	5	11	4	3	4	5	8	10
Mitragynine (Alone or With Others)								12
Designer Drugs	1	0	0	0	4	9	1	5

\*Not inclusive of **all** intoxication deaths.

#### Drug Intoxication Deaths, By Age

Age	Number	Percentage
0-17	2	1%
18-29	19	9%
30-49	78	38%
50-69	87	43%
70+	17	8%

#### **Drug Intoxication Deaths, By Sex**

Sex	Number	Percentage
Male	137	67%
Female	66	33%

#### Methamphetamine-related Deaths, By Age

Age	Number	Percentage
0-17	0	0%
18-29	7	7%
30-49	32	30%
50-69	58	55%
70+	8	8%

#### Methamphetamine-related Deaths, By Sex

Sex	Number	Percentage
Male	73	70%
Female	32	30%

Age	Number	Percentage
0-17	0	0%
18-29	5	16%
30-49	14	44%
50-69	13	41%
70+	0	0%

#### Heroin Intoxication Deaths, By Age

#### Heroin Intoxication Deaths, By Sex

Sex	Number	Percentage
Male	25	78%
Female	7	22%

#### Fentanyl Intoxication Deaths, By Age

Age	Number	Percentage
0-17	0	0%
18-29	9	36%
30-49	12	48%
50-69	4	16%
70+	0	0%

#### Fentanyl Intoxication Deaths, By Sex

Sex	Number	Percentage
Male	20	80%
Female	5	20%

#### Washoe County Drug Death Comparison

Туре	2016	2017	2018	2019	Percentage of Change '18 to '19
Total Deaths	110	173	169	208	23%
Methamphetamine-related Deaths	55	85	85	105	24%
Heroin-related Deaths	25	29	23	32	39%
Designer Drug-related Deaths	4	9	1	5	400%
<b>Prescription Drug-related Deaths</b>	62	78	71	70	-1%

# **Statistics on Vulnerable Populations and Other Special Categories**

## **Washoe County Homeless Person Deaths**

Deaths of homeless individuals (persons with no fixed address or living quarters) reported to the WCRMEO are specifically tracked in the WCRMEO case database. There were a total of 39 deaths among the homeless in 2019, which is small increase from 37 in 2018. Most of the deaths were accidental in nature or due to natural disease. Female deaths increased significantly in 2019.

				, = , ~ • •
Gender	2016	2017	2018	2019
Male	23	23	32	27
Female	1	4	5	12
Total	24	27	37	39

#### Washoe County Homeless Deaths, By Sex

#### Washoe County Homeless Deaths, By Age

Age	2016	2017	2018	2019
0-17	0	0	0	0
18-29	1	2	1	3
30-49	6	7	11	14
50-69	14	14	23	17
70+	3	4	2	5

#### Washoe County Homeless Deaths, By Manner of Death

Manner	2016	2017	2018	2019
Accident	11	12	22	19
Natural	9	9	7	10
Homicide	0	2	3	2
Suicide	2	2	3	4
Undetermined	2	2	2	4

#### Washoe County Homeless Person Deaths, by Manner of Death, Cause of Death

#### ACCIDENT

Cause of Death	Number	Percent
Drug-related deaths	12	63%
Blunt Force Injuries	6	32%
Drowning	1	5%

#### NATURAL

Cause of Death	Number	Percent
Cardiovascular Disease	6	60%
<b>Complications of Chronic Alcoholism</b>	2	20%
Cancer	1	10%
Seizure Disorder	1	10%

#### HOMICIDE

Cause of Death	Number	Percent
Sharp Force Injuries	1	50%
Blunt Force Injuries	1	50%

#### SUICIDE

Cause of Death	Number	Percent
Gunshot Wound of Head	1	25%
Hanging/Neck Compression	3	75%

#### UNDETERMINED

Cause of Death	Number	Percent
Drug Intoxication	1	25%
Blunt Force Injuries	1	25%
Smoke Inhalation and Thermal Injuries	1	25%
Undetermined	1	25%

# Law Enforcement-Involved Deaths in Washoe County

Type of Death	Number
In-Custody Deaths (Jail)	4
<b>Officer-Involved Shootings</b> <sup>*</sup>	1

\*For disambiguation purposes: While these deaths from officer-involved shootings occurred within Washoe County, these statistics include Washoe County Sheriff's Office, Reno Police Department, and Sparks Police Department.

### Washoe County Incarcerated/In-Custody Deaths, by Manner of Death

Manner	Number	Percent
Natural	1	25%
Accident	0	0%
Homicide	0	0%
Suicide	3	75%
Undetermined	0	0%

# **Washoe County Pediatric Deaths**

A total of 24 deaths of individuals aged 17 and under fell under WCRMEO jurisdiction in Washoe County in 2019.

#### Washoe County Pediatric Deaths, by Manner of Death

Manner	Number	Percent
Accident	8	33%
Undetermined	5	21%
Natural	5	21%
Suicide	5	21%
Homicide	1	4%

#### Washoe County Pediatric Causes of Death

Manner	Cause of Death	Number
Accident	Blunt Force	4
	Drowning	1
	Drug Intoxication	1
	Suffocation	1
	Intrauterine Fetal Demise	1
Homicide	Gunshot Wounds	1
Natural	Acute Bronchopneumonia and Tracheobronchitis	1
	Complications of Hantavirus Infection	1
	Complications of Influenza A H3 Infection	1
	Complications Of Kawasaki Disease	1
	Laryngotracheobronchitis	1
Suicide	Hanging	3
	Gunshot Wound	1
	Drug Intoxication	1
Undetermined	Undetermined	4
	Gunshot Wound	1

### **Washoe County Senior Deaths**

In 2019, there were 491 deaths at 65 years of age and older that met the criteria for Medical Examiner jurisdiction. Deaths in seniors present special challenges, such as the need to rule out neglect or abuse, and the propensity for ultimately lethal injury from simple falls.

#### Senior Deaths, By Sex

Gender	Number	Percent
Female	195	%
Male	296	%

#### Senior Deaths, By Manner of Death

Manner	Number	Percent
Natural	234	48%
Accident	219	45%
Suicide	26	5%
Homicide	6	1%
Undetermined	6	1%

#### **Causes of Death**

Manner	Cause	Number
	Cardiovascular related	165
Natural	Pulmonary related	24
	Other	45
	Fall related	137
Accident	Motor vehicle related	10
Accident	Drug related	13
	Other	59
Suicide	Gunshot Wound	19
	Drug Related	5
	Hanging	2
	Drowning	1
Homicide	Gunshot Wounds	3
	Traumatic Force Injuries	3
Undetermined	Undetermined	1

# **Other Statistics of Interest<sup>+</sup>**

- 1,512 bodies were transported to and stored at the Medical Examiner's Office in 2019, compared to 1,495 bodies in 2018, 1,463 bodies in 2017 and 1,320 bodies in 2016.
- A total of 1,744 bodies were transported on the order of the WCRMEO in 2019.
- There were 118 unclaimed and abandoned decedents reported to the WCRMEO in 2019.
- Toxicology testing was performed on 1,076 cases in 2019, 1,022 cases in 2018, 956 cases in 2017, and 809 cases in 2016.
- There was one 1 case in which a decedent remained unidentified after thorough investigation in 2019. There was 1 case in 2018, and 0 cases in 2017 and 2016.
- 48 organ, 193 tissue, and 101 ocular donations were performed on Medical Examiner cases in 2019, with the full cooperation of the WCRMEO.
- The WCRMEO participated in 0 exhumations in 2019.

<sup>+</sup>Required by the National Association of Medical Examiners for accreditation purposes.